



# <sup>2.4</sup> The APK series fluid valve

This series includes APK 11 series pilot two-pass solenoid valve and APK 21 series piston multi-media angle seat valve, which is widely used in washing, injection molding and other processing and manufacturing industries with steam as fluid, with stable performance and long service life.

02/09 The APK series fluid valve The APK series fluid valve 03/09 www.wxhengli.com www.wxhengli.com

# APK11 series 2-way solenoid pilot valve

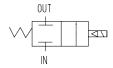
#### ·Summary

A pilot-jump two-way piston-driven solenoid valve that supports multiple fluids

#### Product feature

- Use a wide pressure range, from vacuum l0Torr to high pressure 1MPa
   The direction of wiring is free
   Installation ranges from the coil to the horizontal range (with pressure 0.05MPa)
   The piston action is sensitive, reliable and stable performance
   The piston guide is made of PTFE material with long service life





#### ·Technical parameter

General technical parameter		
Item	Spec.Parameter of standard parts	Spec.parameter of optional parts
Work media	Air、insert Gas、vacuum(10Toor),water、kerosene、oil(less than 20cst)	Warm water、steam
Operating pressure range 1) MPa	0~1	
Max.operating pressure MPa	1	
Pressure resistance (water pressure) MPa	4	
Fluid temperature <sup>2)</sup> ° C	-10+60	+5+180
Ambient temperature ° C	-10+60	
Operating circumstances	Place without corrosive gas or explosive gas	
Design	The APK 01 is of the direct-moving type; APK 11 is a leader jump lift structure with piston drive.	
Carrier leakage 3) ml/min	0	< 300 (Air)
Type of mounting	Limit the vertical mounting from the coil up to the horizontal mounting	

- Note
  1): Model difference is slightly different, please refer to the highest action pressure of the model and specification parameters
  2): Do not freeze
  3): Value at air pressure 0.05 ~ 0.7MPa.When using below 0.05MPa, the sealing performance is not stable, please consult our company. When the fluid is steam, the seal shall choose PTFE

#### · Code and specification parameters

			_	Mini		Ultim	ate wo	rking pı		Ultimate	Power				
Code 1)	Port size	Diameter mm	Effective cross section area mm²(Cv value)	working pressure MPa	Air	Air		r/ sene					vapor	working pressure	
			min (cv value)		AC	DC	AC	DC	AC	DC	AC	MPa	AC(VA)	DC(W)	
APK01-08A-* △□ <sup>2)</sup>	G1/4	3	6 (0.31)										13	10	
APK11-08G-* △□	G1/4	12	35 (2.2)			0.8		0.8		0.8			22	15	
APK11-10G-* △□	G3/8	12	46 (2.7)		,		] ,		0.0		,		22	15	
APK11-15G-* △□	G1/2	16	88 (4. 5)	0	0	1		1		0.8		1	2	24	18.5
APK11-20G-* △□	G3/4	23	162 (8. 6)			0.6		0.6		0.5			33	25	
APK11-25G-* △□	G1	28	231 (12)										33	25	

Note 1) \*,  $\triangle$ ,  $\square$  refer to model selection; 2) APK 01-08A is derived,pipe diameter G1 / 4

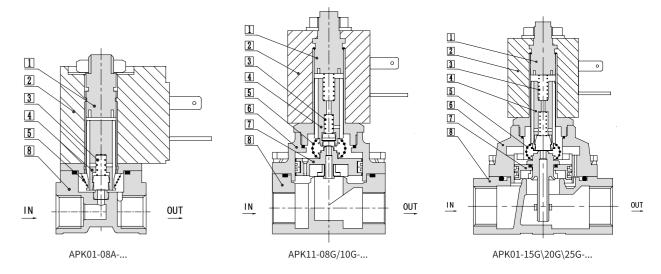
# - APK11 series 2-way solenoid pilot valve

#### · Model selection

APK 11 series two-		-08G			-0			G			3	
way valve		1			2			3			4	
(1)	-	Code	08	3G	10	G		15G		20G	25G	
	Dia	ameter	G1	L/4	G3,	/8		G1/2 G3/4 G1				
	-*Repre	sents the valv	e body seal	material c	ombination co	ode						
	Code	Body			Seal			Remark				
	01)	Stannous b	ronze		BNR			Air、co	oal gas、vacuu	m、water、k	erosene	
	В	Stannous b	ronze		FKM			For Heat-Resistance				
2	С	Stannous b	ronze		PTFE/FKM			For va	oor			
	D	Stainless st	eel		BNR			For Co	rrosive fluid			
	E	Stainless st	eel		FKM			For he	at resistance, a	nd for corrosi	ve fluids	
	F	Stainless st	eel		PTFE			Solven	it type, used fo	r corrosive flu	ids	
	△ Repre	esent electrica	al connectio	n mode:								
3	Code		G			D			DZ			
	Electrica connect	al tion mode	Direct line	9		DIN socke	et-type	DIN socket type with indicator and ove inhibitor		tor and over voltage		
	□Repre	esents the use	d voltage:									
4	Code		3			4			5	6		
	Voltage		AC110V			AC220V			DC24V	DC:	12V	

Note 1): Standard type

#### ·Structure diagram



Number	Name	Material
1	Fixed core	Copper, stainless steel
2	Coil	Resin, grade H, enameled wire
3	Spring	Stainless steel
4	Moved core	Stainless steel 、PTFE

Number	Name	Material
5	Spring	Stainless steel
6	Valve carrier	Stannous bronze
7	Main components	Stainless steel 、PTFE
8	Body	Stannous bronze

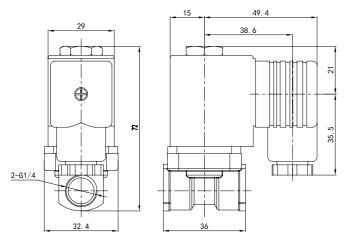
02

04/09 The APK series fluid valve The APK series fluid valve 05/09 www.wxhengli.com www.wxhengli.com

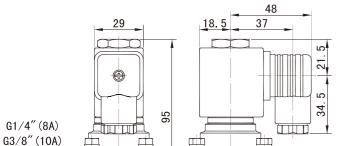
### - APK11 series 2-way solenoid pilot valve

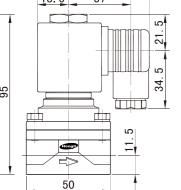
#### Dimensions

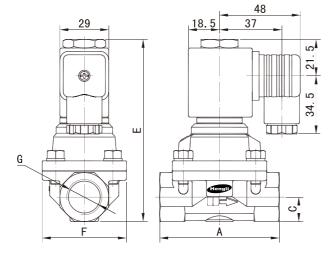
#### APK01-08A-...



#### APK11-08G/10G-...







APK11-15G\20G\25G-...

Туре	A	С	E	F	G
APK11-15G-*D □	71	14.5	119.5	50	G1/2
APK11-20G-*D □	80	17.5	126.5	60	G3/4
APK11-25G-*D□	90	22.5	137.5	71	G1

### APK21 Series piston-type multi-medium angle seat valve

#### ·Summary

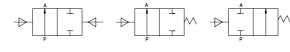
This series of corner seat valve is an external pilot control, driven by single action or double action piston actuator, nominal diameter  $\phi$  15~65, various installation methods, valve body material is optional, suitable for multi-media fluid.

#### · Product features

- · Equipped with on/off state scope
- External pneumatic pilot, can prolong the service life, maintenance-free
   There is a self-adjusting sealing pressure cover between the overflow port and the slider, with good sealing performance

  Valve body corner seat structure, can achieve large flow, fast response

#### ·Diagram



Double-acting Normal close

#### · Model selection

APK21 Series	-D		15	В			-L	-63	3	F
angle seat valve	1)	2		3		4		(5)		6
1)	- Valve body	D	Stannous br	onze				N	Stainless	steel
2	Diameter: 15 20 25 32	2 40 50 65								
3	Circuit type	В	Normal clos	е	С		Normal open		S	Double-acting
4	-Connection type	L	Screw Type		F		Flange type		Н	Welding type
(5)	- Size of actuator: 50	63 100 12	25							
6	Whether to take the valve	F	With control	valve					No	

#### ·Technical parameter

Diameter	Port screw	Kv value	Max operating	Required mini control	Actuator dimension	n [φmm]¹⟩	Flow direction 2)
(mm)	thread	[m³/h]	pressure [MPa]	pressure [MPa]	Polyamide	Aluminium alloy	Flow direction
15	G1/2	4.2	0~1.6	0.39	50	_	
20	G3/4	8	0~1.1	0.39	50	_	
25	G1	19	0~1.1	0.42	63	_	
32	G1 1/4	27.5	0~1.5	0.5	63	100	Direction A or Direction B
40	$G1\frac{1}{2}$	42	0 ~ 1.25	0.44	63	100	
50	G2	55	0~1.0	0.4	_	125	
65	G2 ½	90	0 ~ 0.52	0.4	_	125	

Note 1) Actuator selection: For the product with 15 / 20 / 25 diameter, the working pressure must be below 0.3MPa, otherwise the double-action actuator must be selected. 2) Flow direction selection: flow direction A, can improve the service life of the product, when the working medium is liquid, select the flow direction can be waterproof hammer impact. Flow direction B, when the working medium is steam or gas, the fluid sealing



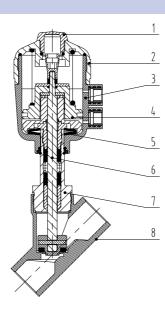
06/09 The APK series fluid valve www.wxhengli.com www.wxhengli.com www.wxhengli.com 07/09

# -APK21 Series piston-type multi-medium angle seat valve

# ·Structure diagram

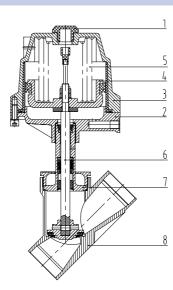
# Actuator -polyamide

Actuator -polya	mide φ50、63	
	Name	Material
[1]	Indication window	Transparent polycarbonate
[2]	Upper cover	Polyamide
[3]	Housing	Polyamide
[4]	Piston	6082
[5]	Butterfly spring	55CrSi
[6]	Piston rod	316L
[7]	Connector	316L
[8]	Valve carrier	316L



#### Actuator -aluminum alloy

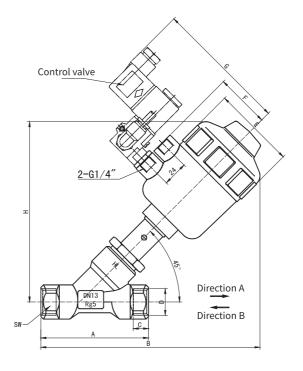
Actuator -alum	inum alloy φ100、125	
	Name	Material
[1]	Indication window	Transparent polycarbonate
[2]	Upper cover	Cast aluminium
[3]	Housing	Cast aluminium
[4]	Piston	6082
[5]	Middle spring	55CrSi
[6]	Piston rod	316L
[7]	Connector	316L
[8]	Valve carrier	316L/bronze



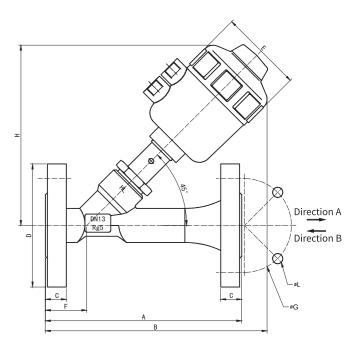
# -APK21 Series piston-type multi-medium angle seat valve

### ·Dimensions

#### Thread size



# Flange shape dimensions



Thread	size																		
Diameter	Port screw		tor size nm]	^	В		_	φЕ		F		G <sup>1)</sup>		н			J	,	SW
Diameter	thread D	Polyamid	Aluminium alloy	А		Aluminium alloy		Polyamid	Aluminium alloy	Polyamid	Aluminium alloy	Polyamid	Aluminium alloy	Polyamid	Aluminium alloy	Polyamid	Aluminium alloy	L	300
15	G1/2	50	-	85	173	-	12	64	-	44	-	112	-	137	-	24	_	33	27
20	G3/4	50	-	95	178	-	12	64	-	44	-	112	-	145	-	24	-	35	32
25	G1	63	-	105	212	-	14	80	-	52	-	120		173	-	24	_	40	41
32	$G1\frac{1}{4}$	63	100	142	236	276	16	80	140	52	70	120	138	189	250	24	116	41	50
40	$G1\frac{1}{2}$	63	100	130	230	270	18	80	140	52	70	120	138	189	250	24	116	32	55
50	G2	63	125	150	238	300	20	80	170	52	83	120	151	250	260	24	121	38	70
65	G2 ½	-	125	250	-	360	22	-	170	-	83	-	151	_	300	-	121	64	85

Note 1):The sizes of control valve, flange and welding type (F  $\backslash$  G)are same

Flange sh	ape dime	nsions												
		Actuator size φ[mm]				В		φЕ				Н		
		Polyamid	Aluminium alloy	A	Polyamid	Aluminium alloy	С	Polyamid	Aluminium alloy	F	φG		Aluminium alloy	φL
15	95	50	-	130	175	-	14	64	-	29	65	145	-	14
20	105	50	-	150	185	-	16	64	-	36	75	152	-	14
25	115	63	-	160	212	-	16	80	-	35	85	177	-	14
40	150	63	100	200	238	297	16	80	140	44	110	195	253	18
50	165	63	125	230	265	345	18	80	170	60	125	206	285	18
65	180	-	125	220	-	295	16	-	170	50	145	-	336	18

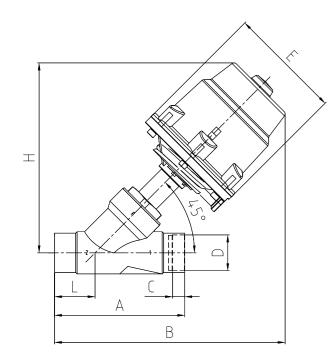
06

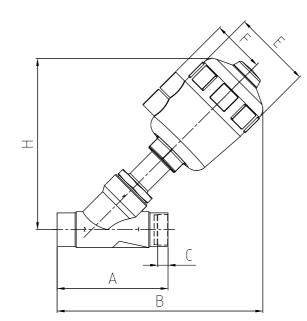
08/09 The APK series fluid valve The APK series fluid valve 09/09 www.wxhengli.com www.wxhengli.com

# -APK21 Series piston-type multi-medium angle seat valve

#### - · Dimensions

#### Welded shape dimensions





Diameter	D	Actuator size φ[mm]			В			φЕ				Н		
		Polyamid	Aluminium alloy	А	Polyamid	Aluminium alloy	С	Polyamid	Aluminium alloy	F	G	Polyamid	Aluminium alloy	L
32	38.5	63	100	145	237.5	281	12.5	80	140	70	138	189	237	50
40	44.2	63	100	160	245	285	15	80	140	70	138	189	237	50
50	55	63	125	175	250.5	314	15	80	170	83	151	250	270	50
65	71.5	-	125	210	-	330	25.5	-	170				286	50

#### ·Installation and maintenance

The applicable safety specifications must be followed:



- 1.1.The pipes must be clean and pollution-free.
   2.Install as needed, but preferably with the actuator facing up. Pay attention to the flow.
   3.Connect the valve to the pipe and remove the actuator only by the user.
   4.Cut off the fluid and control the air source and reduce the pressure in the piping system before opening or repairing the corner seat valve.

| Chinese +86 400 101 8889

| American +01 630 995 3674 +81 03 6809 1696



© Without the authorization of Hengli Pneumatic Company, any part of this brochure shall not be reproduced, edited, copied or disseminated electronically in any way. As the product is in constant development and innovation, the information in this brochure is not specific to the special conditions or applicability of a specific industry, and Hengli Pneumatic is not responsible for any incomplete or inaccurate description as generated thereby.